



HOW TO SUBMIT FORM-6B THROUGH VOTER HELPLINE APP





Step wise Process to apply through VHA APP-

STEP-1

Download Voter Helpline App SCAN & DOWNLOAD VOTER HELPLINE APP TO FILL FORM-6B FOR AADHAAR LINKING WITH ELECTORAL ID

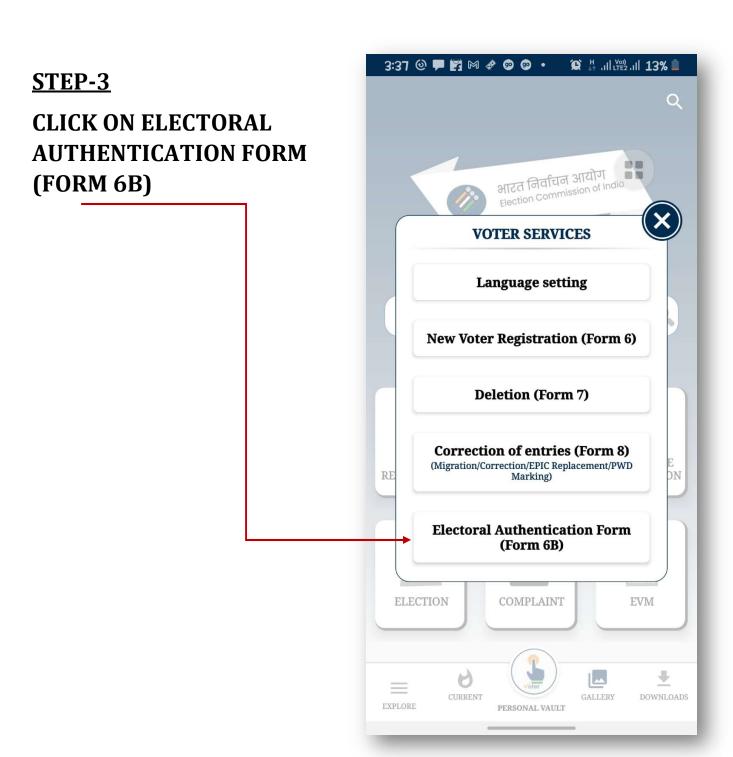


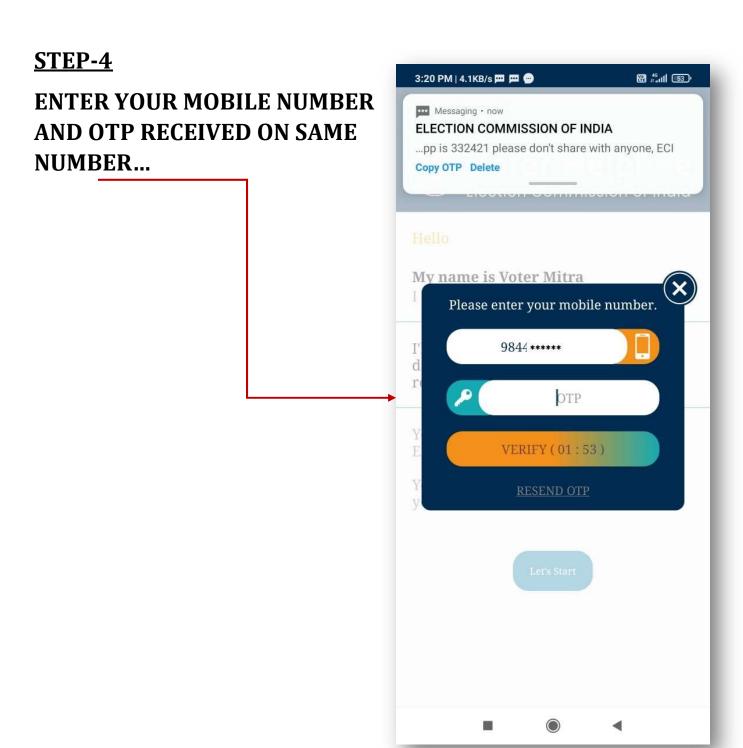


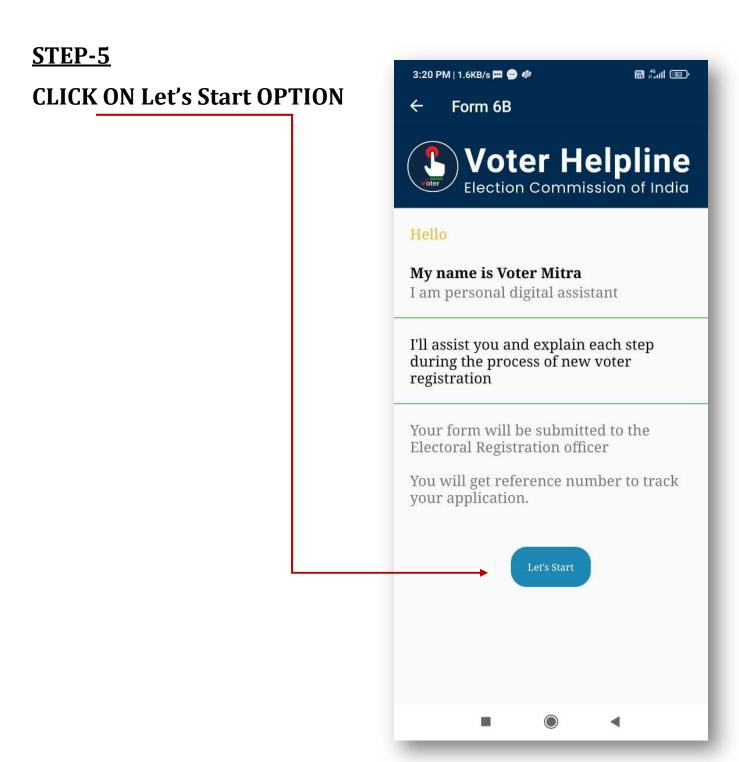
STEP-2

Click on 1st Option
VOTER REGISTRATION

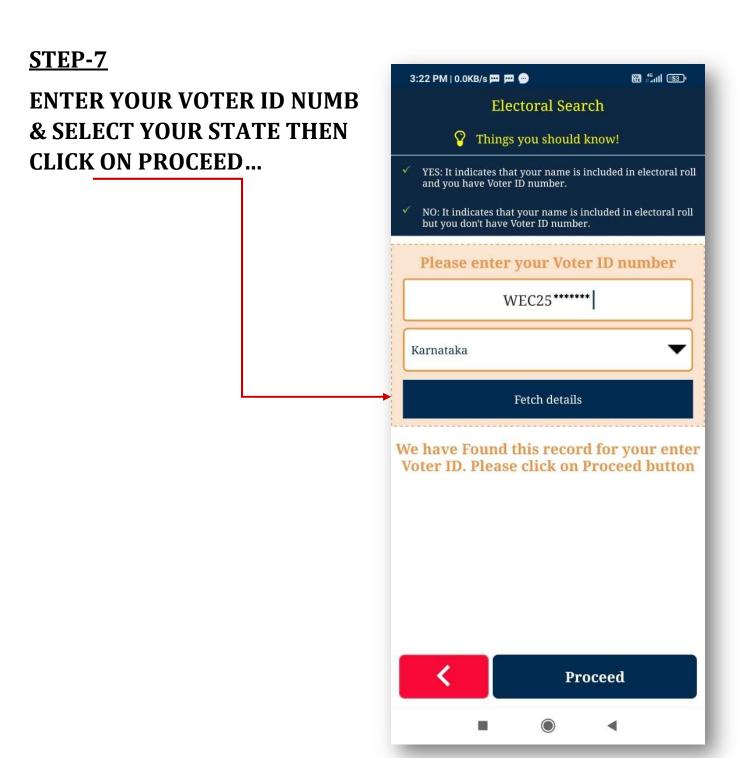




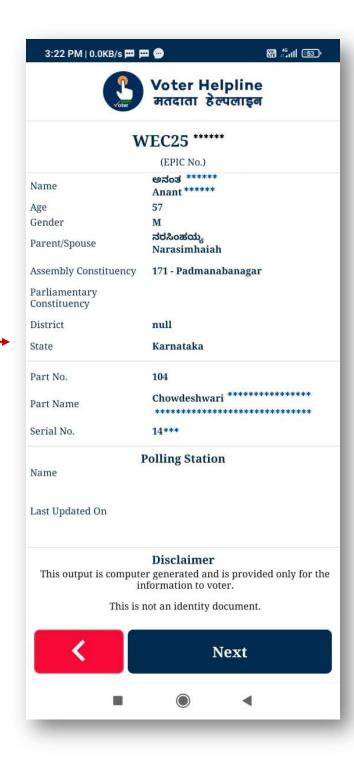




STEP-6 3:21 PM | 3.2KB/s 🗯 🗯 💮 46 mil (53) **SELECT 1ST OPTION YES-I HAVE Electoral Search VOTER ID NUMBER...** Things you should know! YES: It indicates that your name is included in electoral roll and you have Voter ID number. !! IF NO-> APPLY NEWLY WITH NO: It indicates that your name is included in electoral roll but you don't have Voter ID number. FORM-6 Do you already have Voter ID number? Yes I have Voter ID number I don't have Voter ID number Next



STEP-8 VERIFY YOUR DETAILS AND THEN CLICK ON NEXT...



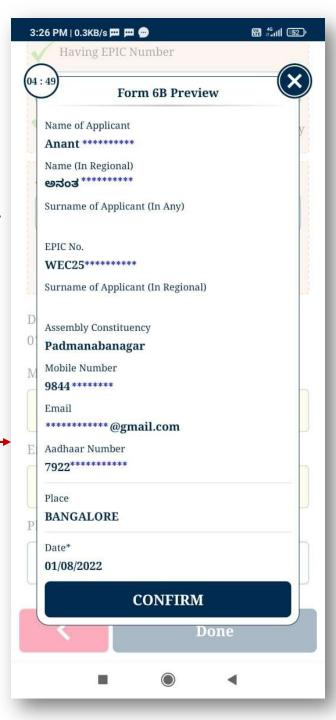
STEP-9 3:24 PM | 0.0KB/s = = = # fall (53) **NEXT ENTER YOUR AADHAAR** LETTER OF INFORMATION OF AADHAAR NUMBER FOR THE PURPOSE OF ELECTORAL ROLL AUTHENTICATION NUMBER WITHOUT SPACE Iam Anant ********* YOUR MOBILE NUMBER ಅನಂತ ******** **EMAIL ID** Enrolled in electoral roll of AND PLACE OF APPLICATION Padmanabanagar Having EPIC Number WEC25 ***** I hereby submit the following information for the purpose of authentication of my entry **Aadhaar Details** 79220 ********* I am not able to furnish my Aadhaar Number because I don/t have Aadhaar Number. Date* 01/08/2022 Mobile Number (Applicant) * Mobile Number * Email Id (Applicant) *****@****** Email Place of Application * Place

Done

4

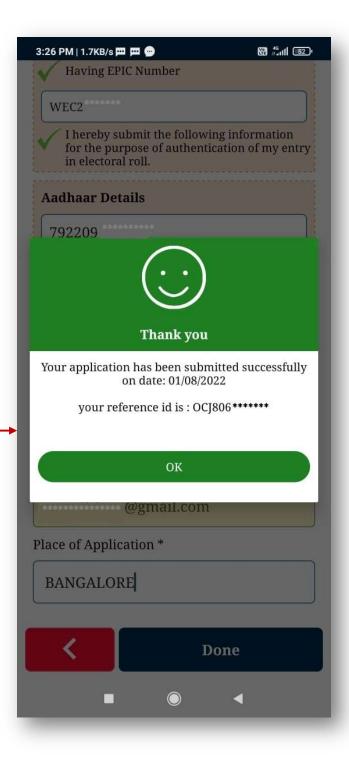
STEP-10

AFTER COMPLETING YOUR
PREVIOUS PAGE NEXT IS TO
VERIFY YOUR DETAILS AND
AADHAAR NUMBER IN THE
FORM 6B PREVIEW WITH IN
5MINUTES AND CLICK CONFIRM



STEP-11

HURRAYY!!!!!
YOUR APPLICATION IS BEING
RECORDED AND REFERENCE
NUMBER FOR THE SAME WILL
BE SENT THROUGH SMS...





FOR MORE INFO CALL US...



